

## **Annual Financial Report**

For the fiscal year ended June 30, 2019

2019



## **ANNUAL FINANCIAL REPORT**

For the fiscal year ended June 30, 2019

Prepared by: Alaska Marine Highway System, Department of Transportation and Public Facilities

## Alaska Marine Highway System Annual Financial Report For the Fiscal Year Ended June 30, 2019

	Page
INTRODUCTORY SECTION	1
Letter of Transmittal	2
Marine Transportation Advisory Board	3
Ports of Call	4
Profile of the Fleet	5
Vessel Information	6
FY 2019 Operating Plan	7
Operating Revenue Chart	8
Operating Expenditures Chart	9
FINANCIAL SECTION	11
Statement of Revenues, Expenditures, and Changes in Fund Balance	12
Statement of Actual and Estimated Revenues from Operations	13
Notes to the Financial Statement	14
STATISTICAL SECTION	15
Operating Revenues by Vessel FY 2008 - FY 2019	16
Operating Expenditures by Vessel FY 2008 - FY 2019	17

## **INTRODUCTORY SECTION**

I



## Department of Transportation and Public Facilities

OFFICE OF THE COMMISSIONER John MacKinnon, Commissioner

PO Box 112500 Juneau, Alaska 99811-2500 Main: 907.465.3900 dot.alaska.gov

December 5, 2019

Dear Alaska State Legislator:

Enclosed is the Alaska Marine Highway System (AMHS) Annual Financial Report for Fiscal Year 2019 (ended June 30, 2019) as required by AS 19.65.070.

During FY2019, AMHS recorded \$50.8 million in operating revenues which was an increase of \$3.5 million from the previous year. Revenues per vessel operating week exceeded the previous year's record and were the highest ever in the history of AMHS. Operating expenditures totaled \$140.9 million, \$1.1 million less than FY2018.

AMHS operated with an on-time departure rate of 88 percent. Port calls increased during FY2019 to 5,717, up from 5,518 during FY2018. Service weeks provided by AMHS also increased in 2019 to 329.1, up from the previous year's 317.5.

The Alaska Marine Highway System is continually finding innovative ways to meet the challenge of providing safe, efficient, reliable, and cost effective transportation for the traveling public. The system's customer satisfaction rating remains strong at 94 percent.

FY2020 has been a year of challenges and changes for the Alaska Marine Highway System. We look forward to discussing these with you during the upcoming legislative session.

Sincerely,

John MacKinnon Commissioner

"Keep Alaska Moving through service and infrastructure."

### MARINE TRANSPORTATION ADVISORY BOARD

#### Alaska Marine Highway System Marine Transportation Advisory Board

Originally created under Administrative Order 204, a temporary interim Marine Transportation Advisory Board (MTAB) was established by Governor Murkowski on January 15, 2003. Administrative Order 233, signed by Governor Palin and dated March 28, 2007, permanently established the MTAB which was subsequently established in Alaska Statute by House Bill 294 on June 4, 2008. This bill established the Alaska Marine Transportation Advisory Board and set out its powers and duties in Alaska Statute AS 19.65.011 and AS 19.65.110-195, made conforming amendments, and provided an effective date of June 5, 2008. The board was expanded by one seat (from 11 members to 12) with the addition of a representative from the Southwest System under Senate Bill 24 effective September 1, 2013. The following are the MTAB Members as of June 30th, 2019:

#### **CHAIRMAN**

**Robert Venables** 

Northern Southeast Alaska (Haines, Juneau, Skagway)

#### **DOT&PF STAFF SUPPORT**

Captain John Falvey General Manager

Tera Ollila Administrative Assistant II

#### **MEMBERS**

Patricia Branson

South Central Alaska

Shannon Adamson

Labor Unions of the employees of the AMHS

Gerald Hope

Central Southeast Alaska (Petersburg, Sitka, Wrangell)

Kerin Kramer

Prince William Sound / Kenai Peninsula (Cordova, Valdez, Whittier, Yakutat, Chenega Bay, Tatitlek)

**Ernie Weiss** 

Public/ Not Directly Served by AMHS

Patty Mackey

Travel Agent / Tourism Specialist

Jack Jensen

Marine Captain / Engineer

Carlin Enlow

Southwest Alaska / Aleutian Chain / Alaska Peninsula (Akutan, Chignik, Cold Bay, False Pass, Homer, King Cove, Kodiak, Port Lions, Sand Point, Seldovia, Unalaska / Dutch Harbor)

Robert Arnold

Member At-Large

Norm Carson

Southeast Alaska (Angoon, Hoonah, Kake, Pelican, Tenakee)

Greg Wakefield

Member At-Large / Not directly served by AMHS

## Alaska Marine Highway System Ports of Call

### SOUTHEAST ALASKA SOUTHWEST ALASKA

Angoon Akutan

Bellingham, WA Chenega Bay

Gustavus Chignik

Haines Cold Bay

Hoonah Cordova

Juneau (Auke Bay) False Pass

Kake Homer

Ketchikan King Cove

Metlakatla (Annette Bay) Kodiak

Pelican Old Harbor

Petersburg Ouzinkie

Prince Rupert, BC, Canada Port Lions

Sitka Sand Point

Skagway Seldovia

Tenakee Springs Tatitlek

Wrangell Unalaska / Dutch Harbor

Yakutat Valdez

Whittier

#### **Alaska Marine Highway System Profile of the Fleet**



M/V Matanuska

408 feet Built 1963

M/V Columbia

418 feet

Built 1974

M/V Tustumena

296 feet

**Built 1964** 




M/V Malaspina

408 feet **Built 1963** 




M/V Lituya

181 feet Built 2004



M/V Kennicott

382 feet **Built 1998** 



M/V Tazlina

280 feet Built 2019



#### M/V Hubbard

280 feet Built 2019



235 feet **Built 1974** 



#### M/V Aurora

235 feet **Built 1977** 



**FVF** Fairweather

235 feet Built 2004



**FVF** Chenega

235 feet Built 2005

# Alaska Marine Highway System Vessel Information Table

	Matanuska	Malaspina	Tustumena	Columbia	LeConte	Aurora	Kennicott	Lituva	Fairweather	Cheneda	Tazlina	Hubbard
Year Built	1963	1963	1964	1974	1974	1977	1998	2004	2004	2005	2019	2019
Length (ft)	408	408	296	418	235	235	382	181	235	235	280	280
Beam (ft)	74	74	26	82	27	27	85	20	09	09	29	29
Displacement (L/T)	2,569	5,994	3,081	7,684	2,132	2,132	7,504	647	787	787	3016	3016
Loaded Draft (ft-in)	16-11 5/8	16-10	14-4 1/2	17-6 1/8	13-8	13-8	17-6	12	9-8	9-8	13-11	13-11
<u>International Tonnage</u>												
Gross:	9,214	9,121	4,529	13,009	3,124	3,124	12,635	758	3,424	3,420	5,304	5,304
Net:	3,824	3,007	1,45	4,732	/8/	/8/	3,790	177	/70′1	070,1	1,66,1	1,46,1
<u>Domestic Tonnage</u>												
Gross:	3,029	2,928	2,174	3,946	1,328	1,280	8/6′6	4	1,280	1,333	3,217	3,217
Net:	1,235	1,253	868	2,683	299	453	7,354	99	870	827	2,188	2,188
hp @ Service Speed	7,200	8,000	5,100	14,000	4,300	4,300	13,200	2,000	19,310	19,310	9,000	9000'9
Service Speed (kts)	16.50	16.50	13.30	17.30	14.50	14.50	16.75	11.50	32.00	32.00	16.50	16.50
Fuel Use (gph)	234	270	151	397	188	190	354	22	009	009	250	250
Crew Capacity: COI	48	47	38	63	24	24	22	2	10	10	14	14
Passenger Capacity: COI	499	466	174	009	247	300	466	149	250	250	297	297
Passenger Capacity: Booking	450	450	160	466	225	250	450	125	210	210	290	290
<u>Staterooms</u>												
4 berth	2	45	9	45			48					
3 berth	21	•		ı			•		•			
2 berth	79	26	17	29			28					
4 berth ADA	•			ı			2					
2 berth ADA	_	<b>-</b>	_	m			,		•			
Total Staterooms	106	72	24	104			109		1			
Total Berths	243	234	09	298			320					
Vehicle Capacity (lane-ft.): COI	1,960	1,960	852	3,200	720	720	1,700	360	720	720	1,060	1,060
Quantity (20 foot vehicles): Bk	83	83	34	133	33	33	78	15	31	31	23	23
Vehicle Capacity: Booking	1,675	1,675	089	2,660	099	099	1,560	300	620	620	850	850
Van Capacity: Booking	01	0	9	9	$\infty$	\ \	/1	7	3	~	4	4

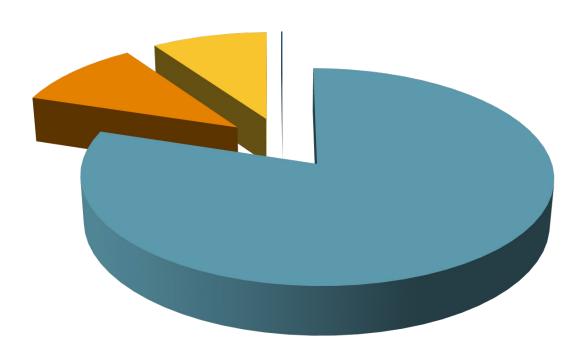
# Alaska Marine Highway System FY 2019 Operating Plan

	) JUL	AUG	SEP	D0	NOV	DEC	JAN	HB	MAR	APR	MAY JU	<b>N</b>	erating eks
KEN	Jul 1 BEL- X- GULF			Oct 3 BEL		Dec 17 0H	HO ,			Apr 08 BEL - X - GULF	-GULF	od0 %	odO 699 3 <b>6.1</b> We
100	Jul 1 BEL			Oct 4 OH		Dec 16 BEL	, BEL					4	41.7
MAT	Jul 1 Re-Power											0	0.0
MAL	Jul 1 YPR					Q	Dec 28 0H	Feb 15 COI	5 COI Feb 22 YPR			4	44.1
TAZ	Jul 1 D&C									Apr 15 LU	May 01 HNS / SGY 6x		8.7
Ħ	Jul 1 MET						Jan 08 OH   J	Jan 26 MET				4	49.6
LEC	Jul 1 NP				Nov 19 OH	Dec 26	COI Dec 27 NP					4	46.3
TUS	Jul 1 SW								Feb 15 0H		May 18 SW	ě	39.0
AUR	Jul 1 PWS		Sep 14 IT	IT Sep 19 ОН	Nov 16 NP	Dec 5 IT	Dec 20 PWS					4	41.0
FWX	Sep Jul 1 NLC 3X / week SIT 1X / week	k SIT 1X / w	2	No Sep 14 PWS 4X / week	Nov 12 COI	ec 07 NLC	Dec 28 LU					22	22.6
HUB	Jul 1 D&C										May 15 LU	0	0.0
	On Line		BEL: Bellingham to Skagway	Skagway		PWS: Prince William Sound	Illiam Sound	NP: Northe	NP: Northern Panhandle Dayboat	yboat	Mainline Vessels		130.6
	Overhaul (OH)  Layup (LU)		X - Gulf: Bellinç	BEL - X - Gulf: Bellingham Cross Gulf Southwest	Southwest	MET: Metlakatla Service	a Service	NLC: North	NLC: North Lynn Canal Dayboat	oat	Feeder Vessels	1	118.5
	CIP In Transit (IT)		HNS / SGY : Haines / Skagway	' Skagway		SW: Southwest		YPR: Prince Rupert	. Rupert		Southwest Vessels		80.0
	COI Decign & Construction (D&C)	, acitalists		Note: Dates represent th	ne first day of the peri	iod. Overhaul and refu	Note: Dates represent the first day of the period. Overhaul and refurbishment periods include vessel travel time.	de vessel travel time.	_		Total Operating Weeks		329.1
	Design & col	וארווחווא	(חשר)										

## **UNRESTRICTED OPERATING REVENUES**

For the fiscal year ended June 30, 2019

## **\$50.8 MILLION**

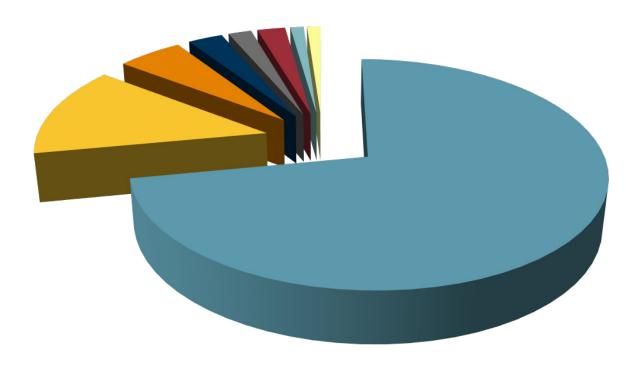


Ticket Sales	80.1%
Stateroom Sales	10.5%
Passenger Services Sales	9.3%
Other Unrestricted Revenue	0.1%

## **OPERATING EXPENDITURES**

For the fiscal year ended June 30, 2019

**\$140.9 MILLION** 



Marine Vessel Operations	71.9%	Operations Management	2.9%
Marine Fuel	13.9%	Overhaul	1.1%
Shore Operations	5.4%	Marine Engineering	1.4%
Reservations and Marketing	1.1%	Support Services	2.3%



## **FINANCIAL SECTION**

F

## STATEMENT OF REVENUES, EXPENDITURES, AND CHANGES IN FUND BALANCE

## Alaska Marine Highway System Fund Statement of Revenues, Expenditures and Changes in Fund Balance

For the Fiscal Year Ended June 30, 2019 (In Thousands)

Revenues:	<u>Capita</u>	alization	<u>AMHS</u>	<u>Total</u>
Unrestricted Revenues:				
Ticket Sales	\$	-	\$ 40,674	\$ 40,674
Stateroom Sales		-	5,366	5,366
Passenger Services Sales		-	4,716	4,716
Facility Rental		-	7	7
Concession Fees		-	15	15
Other Unrestricted Revenue			 26	 26
Total Unrestricted Revenues			50,804	50,804
Restricted Revenues		-	399	399
Indirect Cost Recovery		-	-	-
Total Revenues		-	51,203	51,203
Expenditures:				
Current Operating:				
Support Services		-	3,204	3,204
Marine Engineering		-	1,998	1,998
Overhaul		-	1,586	1,586
Operations Management		-	4,096	4,096
Reservations & Marketing		-	1,531	1,531
Shore Operations		-	7,654	7,654
Marine Fuel		-	19,540	19,540
Marine Vessel Operations		-	100,864	100,864
AMHS RSA		-	399	399
Total Expenditures			140,871	140,871
Excess (Deficiency) of Revenues and Other Financing Sources				
Financing Uses from Operating		-	(89,668)	(89,668)
Fund Balance, Beginning of Year		2,630	10,444	13,074
Reserves and Year End Adjustments		-	-	-
Fund Transfer - General Fund		-	92,491	92,491
Motor Fuel Tax		-	3,617	3,617
Fund Transfer - Vessel Gaming & Gambling Tax			 10,063	 10,063
Fund Balance, End of Year; Undesignated	\$	2,630	\$ 26,947	\$ 29,577

The notes to the financial statement are an integral part of this statement.

## STATEMENT OF ACTUAL AND ESTIMATED REVENUES

#### Alaska Marine Highway System Fund Statement of Actual and Estimated Revenues

Budgetary Basis (In Thousands)

		Fiscal Year Ended June 30, 2019		En	al Year ding 80, 2020	Fiscal Year Ending June 30, 2021
	Estimated Revenues	Actual Revenues	Actual Over (Under) Estimated	Total Estimated Revenues	Estimated Revenues 12/31/2019	Estimated Revenues
Restricted						
Restricted Revenues	\$ 224	\$ 399	\$ 176	\$ 200	\$ 200	\$ 200
Indirect Cost Recovery (ICAP)	600	0	(600)	625	0	849
Total Restricted	824	399	(424)	825	200	1,049
Unrestriced AMHS Fund						
Ticket Sales	40,689	40,674	(16)	37,829	18,035	35,298
Stateroom Sales	5,077	5,366	289	4,991	2,379	4,657
Passenger Service Sales	5,084	4,716	(368)	4,386	2,091	4,093
Facility Rental	4	7	3	10	9	8
Concession Fees	10	15	5	12	8	10
Other Unrestricted Revenue	10	26	16	10	0	11
Total Unrestricted	50,874	50,804	(70)	47,238	22,522	44,078
Total Revenues	\$ 51,698	\$ 51,203	(495)	\$ 48,063	\$ 22,722	\$ 45,127

The notes to the financial statement are an integral part of this statement. Budgetary Presentation shows all budgeted and actual revenues including budgeted intergovernmental activitiy.

### NOTES TO THE FINANCIAL STATEMENT

#### Alaska Marine Highway System Fund Notes to the Financial Statement

For the Fiscal Year Ended June 30, 2019

#### NOTE 1 - Alaska Marine Highway System Fund

The Alaska Marine Highway System Fund was established July 1, 1990. All gross revenues generated from the operation of the Alaska Marine Highway System are accounted for and remitted in accordance with AS 19.65.070 which mandates that the money shall be deposited in the Alaska Marine Highway System Fund.

#### **Marine Highway Capitalization Account**

The Marine Highway Capitalization account was established within the Alaska Marine Highway System Fund June 30, 2009. An estimated \$9 million in general funds was reappropriated to the new Capitalization Account. Access to this new funding will be restricted and will only occur with approval by the Legislative Budget and Audit Committee.

An unexpended and unobligated balance of funds for the off-set of higher fuel costs, estimated at \$1.25 million, were reallocated in Chapter 13, SLA 10, Sec 11(c) to the Marine Highway Capitalization Account.

In FY2012 and FY2013, a total of \$6.55 million of unexpended and unobligated balance of funds for the off-set of higher fuel costs were reallocated to the Marine Highway Capitalization Account.

In FY2014, \$11.0 million of funds were transferred to the AMHS FY2015 Capital Fund for vessel overhaul projects and \$3.0 million in funds were transferred to the AMHS Deferred Maintenance capital fund.

#### NOTE 2 - <u>CIP Program Component</u>

The Alaska Marine Highway System budget includes a component which authorizes positions directly related to capital projects. Beginning in FY2001, the salary cost of time charged directly to capital projects is not recorded in the Alaska Marine Highway Fund. The cost of time charged to administration or overhead is recorded in the Alaska Marine Highway Fund.

#### **NOTE 3** - Fund Transfers

In FY2019, the Legislature appropriated \$20.0 million from the General Fund to the Marine Highway Fund; \$13.5 million of that was authorized and used for overhaul and deferred maintenance expenditures included in the FY2019 Captial Budget (see Note 4). Additionally, the Marine Highway Fund was appropriated \$10.1 million from the Large Passenger Vessel Gaming and Gambling Tax Fund and \$3.62 million from the Motor Fuel Tax Fund to the Marine Highway Fund. The authority to use the Motor Fuel Tax Fund is part of the Marine Highway System's FY2019 Operating Budget.

#### NOTE 4 - Operating Overhaul

Overhaul expenditures that are included in the Operating Budget are limited to small maintenance items that arise while the vessels are operating and do not include capital overhaul expenditures. Large vessel overhaul and deferred maintenance items are included in the Capital Budget. In FY2019, the Vessel Overhaul and Deferred Maintenance Capital Budgets totaled \$14.9 million.

## STATISTICAL SECTION

S

Alaska Marine Highway System Unrestricted Revenue by Vessel\*

Fiscal Years 2008 - 2019 (In Thousands)

VESSEL	FY08	FY09	FY10	FY11	FY12	FY13	FY14	FY15	FY16		FY18	FY19
Aurora	1,347	2,191	3,115	2,522	1,898	2,679	2,421	4,059	2,721	3,228	3,458	3,359
Chenega	3,093	3,380	1,392	3,428	2,889	2,221	2,358	1,914	675			٠
Columbia	6,463	9,713	7,924	8,939	13,014	16,635	6,682	11,778	7,471		10,929	15,060
Fairweather	2,605	1,015	1,945	1,805	1,659	1,537	1,415	1,684	2,049		2,516	2,024
Hubbard		•	•	•	•	•	•	•	•			
Kennicott	3,414	5,182	3,125	7,154	8,151	9,195	8,425	8,265	7,705		9,873	11,296
Leconte	1,514	1,808	1,757	794	2,537	2,006	2,499	854	3,634		4,356	4,587
Lituya	721	639	620	724	822	774	69/	848	812		1,069	1,159
Malaspina	11,659	10,980	11,446	10,520	2,765	3,133	12,051	11,036	11,316		7,785	8,355
Matanuska	8,841	3,094	6,211	6,100	6,003	9,217	7,154	3,989	7,192		4,329	٠
Taku	4,480	5,156	4,755	2,265	4,001	3,839	4,789	5,474				٠
Tazlina			•					•				782
Tustumena	3,376	2,992	3,525	3,318	3,755	1,875	2,106	3,828	3,566		2,981	4,133
Contract Vessels		2	54	39	12	2	•	•				
Non Vessel Revenue	135	46	46	89	180	121	207	167	16	74	21	47
TOTAL	47,647	46,200	45,914	47,697	53,684	53,234	50,877	23,896	47,157	45,759	47,316	50,804

\*These figures are close approximations based on reservations and ticketing information. They may be used to show relative magnitude of different vessel operations. They are not accounting figures. Therefore, attempts to reconcile the figures with accounting documents may yield small discrepancies.

Alaska Marine Highway System Operating Expenditures by Vessel\* Fiscal Years 2008 - 2019 (In Thousands)

VESSEL	FY08	FY09	FY10	FY11	FY12	FY13	FY14		FY16		FY18	FY19
Aurora	3,649	7,649	7,720	8,065	5,380	8,104	7,013		6,264		8,569	8,031
Chenega	8,845	9,474	4,643	10,146	8,513	8,008	7,971		3,899		345	208
Columbia	8,892	11,231	6,587	11,861	17,292	20,380	90.4		14,312		19,131	20,341
Fairweather	8,154	4,949	7,356	7,824	6,539	7,774	985'9		6,894		6,433	4,944
Hubbard												229
Kennicott	11,853	15,091	10,557	18,022	17,341	21,170	16,468		17,074		20,549	18,270
LeConte	7,141	6,912	7,070	4,858	6,807	9,533	9,915		6,087		10,374	8/9'6
Lituya	1,170	1,189	1,114	1,415	1,381	1,367	1,195		696		1,197	1,155
Malaspina	14,664	14,065	14,558	16,147	11,843	8,573	16,929		14,794		12,185	17,006
Matanuska	14,160	7,260	12,611	16,246	17,390	17,669	14,644		17,078		7,729	2,380
Taku	13,745	13,583	13,458	8,853	15,880	16,020	17,810		3,414		203	
Tazlina		ı				ı	ı					2,713
Tustumena	9,612	6,642	9,114	10,068	10,978	6,527	996′6		10,884		11,316	10,986
Vessel Leave	15,164	14,268	14,375	15,949	16,605	16,695	17,234		13,339		13,478	13,845
All Vessels	602'6	12,231	10,240	10,379	9,591	10,178	9,725		7,145		11,252	12,603
TOTAL	126,757	124,542	122,404	139,834	151,540	152,087	145,162	140,106	125,147	115,897	122,759	122,389

Service Agreements (RSA). Not included are the budget components for Marine Engineering, Operations Management, Reservations and Marketing, and Shore Operations. \* Expenditures by vessel include the following operating components: Marine Vessel Operations, Overhaul, Fuel and unbudgeted AMHS Reimbursable



## **FY 2019 ANNUAL FINANCIAL REPORT**

State of Alaska, Department of Transportation and Public Facilities

Compiled December 2nd, 2019

